Leaf® Vessels Basin

BASINS / COUNTERTOP CT - L

Product

• Leaf vessels basin

Kohler Code

2530W-00



Included Components

- Bench top cutting template
- Chrome overflow cover

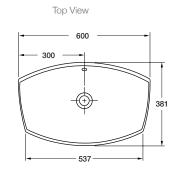
Features

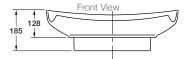
- Bench top installation
- Overflow outlet
- Vitreous china

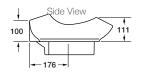
Optional Accessories

- Tapware (page 6.0.1)
- Generic basin accessories (section 1.8)

Technical Details







Installation Notes:

- Allow a minimum of 50mm from the wall for easy cleaning.
- A hole for the basin needs to be made in the bench top (please refer to cutting template).
- The basin is fixed to the bench top using the appropriate silicone sealant (not supplied).

Australia N www.kohler.com.au w

New Zealand www.kohler.co.nz

Sizes are approximate. All measurements shown are in millimetres. Aug 2015 1182411-A04-C

